

JAWAHARLAL NEHRU TECHNOLOGICAL UNIVERSITY ANANTAPUR ANANTHAPURAMU- 515 002 (A.P) INDIA

Metric No: 6.2.3

Institution Implements e-governance covering following areas of operation

- 1. Administration
- 2. Finance and Accounts
- 3. Student Admission and Support
- 4. Examination

HEI Input: A. All of the above

DVV Comment: Provide Screen shots of user interfaces of Planning and Development 2. Administration 3. Finance and Accounts 4. Student Admission and Support 5.Examination for 2021-22 reflecting the name of the HEI.

HEI Response: Provided Screen shots of User interfaces of Planning and Development 2. Administration 3. Finance and Accounts 4. Student Admission and Support 5.Examination for 2021-22 reflecting the name of the HEI.

REGISTRAR
J.N.T.U. Anantapur
ANANTAPURAMU-515002

4 1

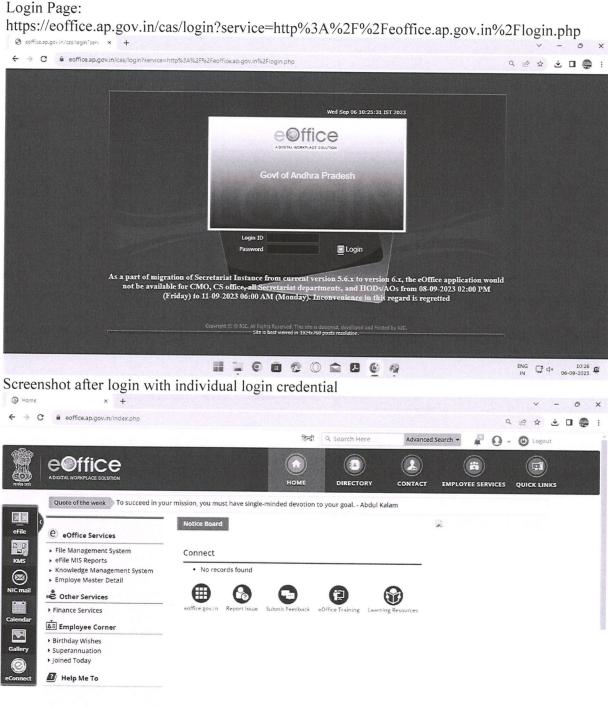


JAWAHARLAL NEHRU TECHNOLOGICAL UNIVERSITY ANANTAPUR ANANTHAPURAMU- 515 002 (A.P) INDIA

6.2.3: Institution Implements e-governance covering following areas of operation

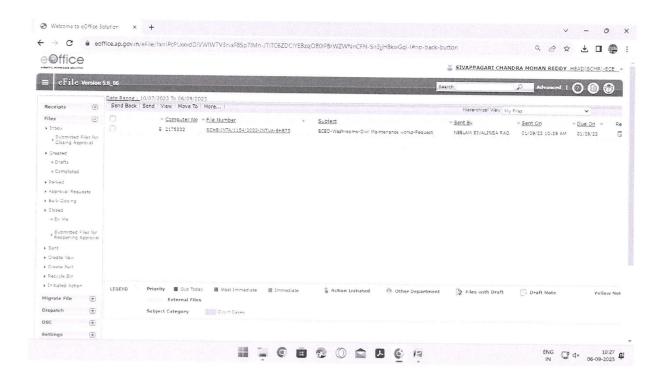
Administration:

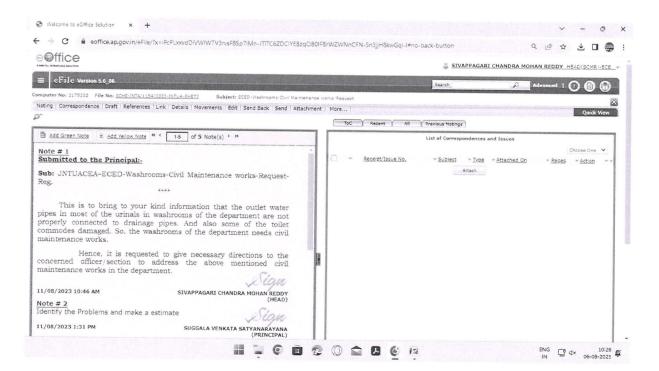
Lagin Dage.



After selecting File management system/eFile in the window, the screenshot appears as shown below:

REGISTRAR
J.N.T.U. Anantapur
ANANTAPURAMU-515002



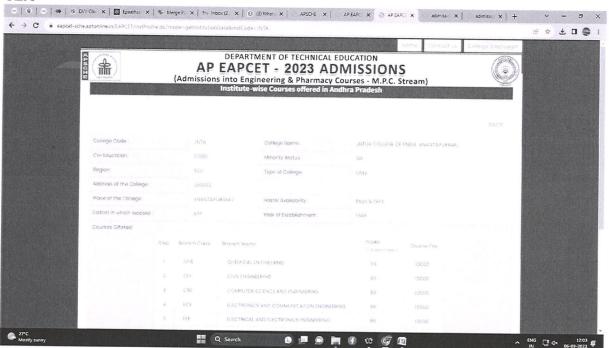


411

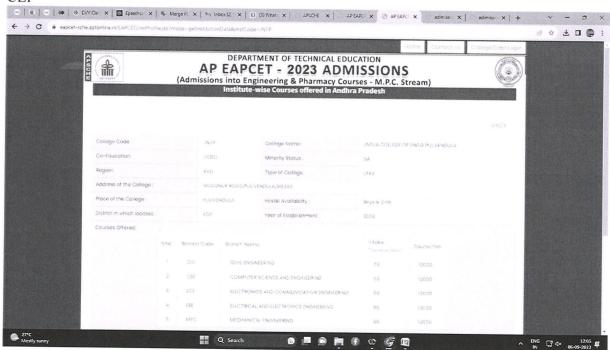
REGISTRAR
J.N.T.U. Anantapur
ANANTAPURAMU-515002

Student Admission:

CEA

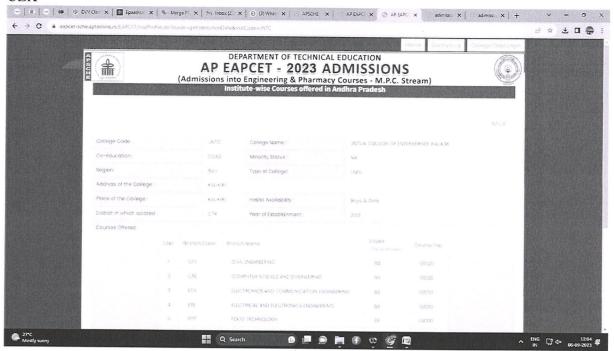


CEP



H II


REGISTRAR
J.N.T.U. Anantapur
ANANTAPURAMU-515002



Examinations

The JNTUA has impleted Automation of Examination software in all its constituent units. The Examination Management System is a web portal that allows the admin users to perform website administration tasks. The features and functionalities of Examination Management System admin portal are: 1. Data Administration, 2. Exam Management, 3. Modifications, 4. Reports, 5. Publish Data to College, 6. College Approvals, 7. Payments, 8. View and Resolve Discrepancies, and 9. Data Entry Operations.

In order to get started with the administration work, you need to login to the admin portal of Examination Management System. Enter the **User Name** and **Password** and click **Login** to login to admin portal as shown (a). After logging into the admin portal, the home page will appear on your computer screen as shown (b)



You can manage the exam notifications such as exam fees, cost of application, last date last fee amount, end date and etc. In order to manage the notifications you need to select the existing notifications. The below screens provide a brief description of the Manage Exam Notifications.

Manage Exam Notifications	est en en en en en en	Manage Exam No			
Manage Exam Time Table View Missing Internal Marks Generate Hall Tickets Generate TSheets Recounting/Missing Marks Entry		Select Existing Notification: Or Create New one from Below	B.Tech II Year I Serne	ester (RO9) Regular & Supplem	entary Examinations, April/May 201
Recounting Management Mark Sheet Details Entry Generate MarkSheets		Select Course:			
Modifications	~	Select Semester:	Il Year I Sernesser		
View / Download Reports	~				
Publish Data To Colleges	~		Regular	✓ Supplementary	
College Approvals	~		Whole Exam Fee:	Each Theory/Practical Sub	jest Fee:
Payments From Colleges	~		\$500.00	1 Exam Fee	\$200,00
View Discrepancies	(~)				1 3200.00
Resolve Discrepancies	~	Regular / Supply:		2 Exams Fee	\$300.00
Data Entry Operator Section	(~)			3 Exams Fee	\$400.00
					1,3400.300
				4 Exams Fee	\$500.00
				5 Exams and More Fee	\$500.00
		Memorandum Of Marks Fee:	\$10.00	www.mck.com.com	
		Cost Of Application:	\$5.00		
		Notification Month:	April/May		
		Notification Year:	2014	-	
		Description To Display in TSheet:	B.Tech II Vear I Sense Supplementary Exam	ster (R09) Regular & inations, April/May 2014	

You can generate student's hall tickets or regenerate hall ticket using the Generate Hall Ticket option. In order to generate Hall Tickets, select the **Notification** and click **Generate**. You can regenerate the hall ticket using the Hall Ticket number as shown below.

View Missing Internal Marks

Generate Hail Tickets

Generate TSheets
Recounting/Missing Marks Entry
Recounting Management
Mark Sheet Details Entry
Generate MarkSheets

Modifications

View / Download Reports

Publish Data To Colleges

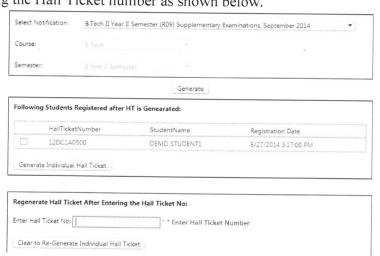
College Approvals

Payments From Colleges

View Discrepancies

Resolve Discrepancies

Data Entry Operator Section



The HT vs PC First Entry allows you to validate and update Hall Ticket vs Paper Code (Code Slips) First Entry. In order to validate and update the details, select the **Notification**, select **Subject Code**, enter the **Hall Ticket Number** and **Paper Code** and click **Validate & Save** to save the details and click **Clear All** Boxes to clear the details as shown below.

ourse:		
emesten.		
Enter Subject Code:	9A04301 (ELECTRONIC DEVICES AND CIR	CUITS)
Hall T	icket Number	Paper Code
		The second secon
1		
L		
£		
L	The Control of the Co	
¥		A SECURITION OF THE PROPERTY O
		process of the same of the sam
		The second secon
		The state of the s
	The same the same to the same	
	Validate & Save	r All Boxes


REGISTRAR
J.N.T.U. Anantapur
ANANTAPURAMU-515002


After declaring of results, the results can downdload, the screen as given below:

(23)	JAWAHAR	LAL NEHRI	TECH	NOLOGICAL URAMU - 5150	UNIVE	RSITY AN	NANTA	PUR			
The state of the s	EXA	MINATIO	ON M	ANAGEMI	ENT S	SYSTEM	1				
				Welcome a	dminug				5705703		Sign ou
Data Administration V							CONTROL SPECIAL SPECIA		NEW YORK OF THE PERSON NAMED IN	Commission of the	
from Managernant 💟	Down	oad Evan	n Man	ks of All S	dund a	and the					
Marcage Seam Marks. (9)		worker			rate CI C	1112					
Digi porker 🐷											
Modifications -	19	Notification :						***			-
view / Drowniquet Reports A.	1 14000	respectation.	1110 9.00	armacy 22 was 2 Sec.	tother (61) 4	pregulat is out	plenerte)	1.0000		-	1
Exam Notification	Course										
Learn Time Table											- 1
Subject Wise Students Registered	Senses	Sect 1									
Deventsad Exam Marks	La constant		A COLUMN DESIGNATION OF THE PARTY OF THE PAR								
Tultijest visiae Results Stats(Regulau)	Top 100 Exam	Marks									
Chtri, PC, OD Section											
										1.0	Ø 123
Publish Data to Colleges 🛫	Number	Student Name	Subject	Subject Name	Internal Marks	Gefore	External	Total	Result	Credita	Sunda
College Approven			- white	Number (p. o)	Noerka	Moderation	Made	Marks	Status	- Jane	
Rayments From Culleges	1845150045	O ROTTING	1100017	Chemistry - 10				0.00			
QII Process	104210000	AUMANTH	8129011	Medicinal							
View Discrepances			0-301	Chamistry - III					A)r	0.0	5.6
Resolve Discrepancies (V)	1042140003	A SUMMERS	21-00-41	Nepharmace bes							
Data Cetry Operator Section (2)				Chartecohnetics				1.65	60		4/4
Spot Signer Velidator Section (v.)	1842130091	A SUMANTH	8/902T	Prixemicology -	40		-1	10	Atl	00	4.6
	indpressor;	6.5480534	HP0017	Medicipal Chemistry III			4.	>9			
	1042186010	SADIODULA	NO AND TO	Dharmader/Doal	16						

The Constituent unit CEP also implemented the automation of examination system. The steps being followed as foows:

STEP – 1: The students are registered in EMS Software by uploading the prescribed excel sheet format containing the total students in the respective Academic Year. The same students were registered with respective the Branch, year and semester. Similarly the subjects were registered to the respective students. After finalization of attendance, a CAC meeting will be held to remove the identified detained students and eligible not applied students from the list. By considering the detained list the remaining students will be registered for the regular / supplementary examination and the hall tickets are generated accordingly.









NY PROJECTULADON OFFICIAL STUDENT COURSE RIGISTRATION	E Sams Sephisia
JNTUA COLLEGE OF ENGINEERING PULIVENDIN A	SubjectRegistration Branch Wee-SubjectRegistration Mandatory Audio
STUDENT ACADEMIC REGISTRATION	JNTUA COLLEGE OF ENGINEERING PULIVENDULA
COCKER MUNICIPARY - ATM 3 -	SUBJECTS REGISTRATION
RIG 323 • 1CADDIG YEAR 2004/20 •	
MCGIR 199	AUROGE ATTENDATE
Cent Addrsid_Ten 60	SURTHER PROPERTY OF SURECT CATAGORY Grain-maps of
March Transcriptors	SCENITE - HEN MERIECTS
	£ lan legities
Population Branch Herbolyer Registration Mandator: Andre	Detained Transfer Students Regular Student Registration Supple Student Registration HallTickers Generation View Supple Students
JNTUA COLLEGE OF ENGINEERING PULIVENDULA	JNTUA COLLEGE OF ENGINEERING PULIVENDULA
BRANCH WISE SUBJECTS REGISTRATION	Detained/Transfer Student Status
ODUBNE MITCEPTPOS • 1148 J •	
358 1 • SEC (2)	8TX0 STATES DETAIND • Crements
BRANCE DIGITAL ELECTRONICS AND COMMENTAL. • CLIAGORY Tend-super SURCORE DEFINISH S	COURSE MINORPHICA . YEAR 1 . SEM 1 .
SELV IDEN	SUBSUIT VIEW
	Sun Trajection
67%	Detained/Transfer Students Regular Student Registration Supple Student Registration Halffickers Generation View Supple Students
JNTUA COLLEGE OF ENGINEERING PULIVENDULA (AUTONOMOUS)	JNTUA COLLEGE OF ENGINEERING PULIVENDULA (AUTONOMOUS)
Regular Student Exam Registration	
Regular Student Exam Registration	Halltickets Generation
Regular Student Exam Registration	
	COURSE SITERFING - YEAR I - SEM I -
COURSE MITCHETTES - YEAR I - SEX I -	
COURSE MITCHETTES - YEAR I - SEX I - EXAM, YEAR DICH - MONTE (MICH SEC. ALL -	COURSE MILERYING . FEAR I . SEM I . ENAULIEUR MILE . MONTH AUSE . REG REI .
COURSE NETGRETTRO - YEAR I - SEX I - EXAM_STAR DILL - MONTE (MILL - SEC SLI) - ACLEMIN YEAR SHOLL - General -	COURSE MITERPING • YEAR I • SEM I • EXACLUSER MODIL • MODIL AFFEL • SEG RIJ • BRANCH MERITALELETRONES AND COMMUNICATION. •


STEP -2: On successful conduction of examination the scripts are decoded. The scripts after valuation will be mapped with subject code, Hall ticket and decoded number to get the external marks. The internal marks were also mapped with subject code and Hall ticket number. The Internal and External marks were added to get the final marks for the respective subject to the respective student. The T Sheets will be generated for all the conducted examination and the reports can be viewed. The results can be published officially in the college results portal. The


notification for recounting will be released after the results are published. By considered the applications of recounting notification, the scripts were identified with the help of decoded number. If any difference found in processing the recounting the same will be reflected in EMS portal in the presence of controller of examination through confidential login credentials. The memo's will be generated and printed which are ready for distribution to students. For students who have successfully completed all the semesters are eligible to generate the PC and CMM.


NTUA COLLEGE OF ENGINEERING PULIVENDULA RESULT PROCESSING AUTOMATION	NATUA COLLEGE OF ENGINEERING PULIVENDULA RESULT PROCESSING AUTOMATION
0885 \ \\ \\ \\ \\ \\ \\ \\ \\ \\ \\ \\ \\	STEP 1 HALLITICKET-EXTERNAL MARKS MAPPING CLXX HOLE STEP 5 GENERATE ESHEETS CLXX HIZE STEP 2 UPLOADING INTERNAL MARKS CLXX HIZE STEP 6 VIEW REPORTS CLXX HIZE STEP 3 EXTERNAL MARKS MAPPING CLXX HIZE STEP 6 MEMO GENERATION CLXX HIZE STEP 4 APPLYING MODERATION TO RESULT CLXX HIZE STEP 8 STINGLE MEMO GENERATION CLXX HIZE RESULT PROCESSED HISTORY NOTIFICIAL RESULT PROCESSES
The state of the s	JNTUA COLLEGE OF ENGINEERING PULIVENDULA (AUTOXONOLS) Internal Marks Upload
COURS WITCHSTREE - YEAR T - SON T - EXAM, YEAR 2021 - MEN'TH APRIL - REG 813 - CODE, MARKS	COURSE MINISPING - 1EAR I - SEN I - EXAM, 1EAR MINISPING - 1EAR I - SEG RUI - EXAM, 1EAR MINISPING - 1EAR I - SEG RUI -
SCENIT	SSBAUT



















	harlal N	ehru Techno	ological i	University Anan	Do To Reput Por
	Jawan			- VI	lapur
		Admin	istration	Portal	
Step 1	COURSE AND DURATION	CLICK HERE	Step 5	STUDENT REGISTRATION	CLICK HERE
Step 2	COURSE® WISE PASSMARKS	CLYCK HERE	Step 6	SUBJECT REGISTRATION	CLICK HERE
Step 3	BRANCH REGISTRATION	CLICK HERE	Step 7	SUBJECTS ORDER	CLCKHERE
Step 4	COLLEGE REGISTRATION	CLICK HERE	Step 8	SUBJECT COUNT	CLICK HERE

Jawan			niversity Anant	Pur
	Admin	istration	Portal	
Step 1 COURSE AND DURATION	CLEASER	Step 5	STUDENT REGISTRATION	CLCAHRE
Step 2 COURSERREG WISE PASSMA	RIG GASHERE	Step 6	SUBJECT REGISTRATION	CLICKHERE
Step 3 BRANCH REGISTRATION	CICKSEE	Step 7	SUBJECTS ORDER	CUCKHESE
Skp4 COLLEGE REGISTRATION	CAREER	Step 8	SUBJECT COUNT	CLUMENT



COURSE	***Select***	٧	(GDE	•	DURATION	
				100		

Course_Code	Course_Name	Duration	Action
A	BTECH	4	1
D	MTECH	2	
82	MTECH(PTPG)	3	i.
F	MCA	3	



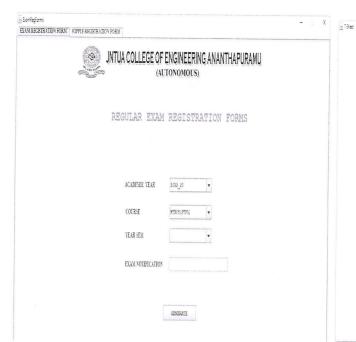
(33)	JNTUA COLLEGE OF ENGINEERING ANANTHAPURAM
	(AUTONOMOUS)

COLLEGE REGISTRATION

COTTECECODE	Di	ISTRICT AM	ntager
COLLEGE-SHORT NAME			
COLLEGE-FUIL NAME		***************************************	

ADD COLLEGE

SUBTYPE NO	PRIOROTY	
341	1	
Thesely	1	
isc	1	
Auditsibject	3	
M	3	
Auditheory	3	
Auditati	š	
Seminari	4	





JNIVACOL	LEGE OF ENGINEERING ANANTHAF (AUTONOMOUS)	PURAMU
	RESULT ANALYSIS	
COURSE MINISTER, A LEY	R I V SEM I V REC	R15 ▼
EXAM_YEAR 2022 W MO	NIH APRIL • MODERATION Before	V
GENERAL REPORT	COLLEGE WISE REPORT	AB REPORT
SEANCE WISE SEPORT	COLLEGES WITH BRANCH ASSIBLECT WISE	□ N# REPORT
SRAVCH AVD STRECT	STEDEN'S PASSED AFTER MODERATION	CREDIIS ACQUIRED REPORT
C STRUCT WISE	CLASS WISE ANALYSIS	☐ TOPPERS REPORT
RESULT CERCULAR FORDIAT		

693				- 0
(.0)	JNTUA COLLEG	E OF ENGINEERING ANAI	NTHAPURAMU	
	est)	(AUTONOMOUS)		
	MARI	KS CARDS GENERAT	ON	
0//2		THE MANAGEMENT AND ADDRESS OF THE PARTY OF T		
	-	Date of Decisioning		
COURSE	MIECE(PIPG) ▼	YEAR I 🔻	SEM I v	
	EAR 2022 V	WONTH APPEL V	REG RIS v	
EIAN	EAR 2022 V	MONTH APPEL .	REG RIS V	
		GENERATE		

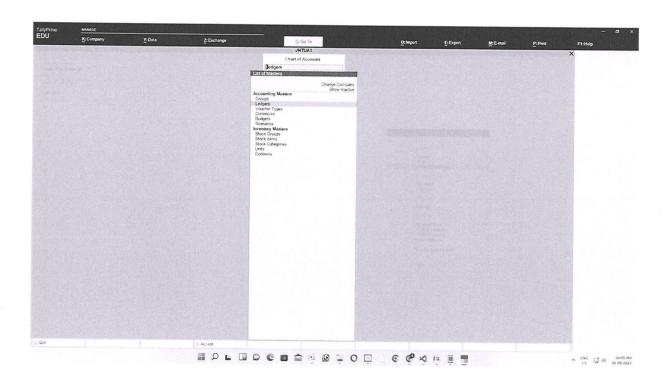
			Res	ults P	rocessed His	tory		
		COURSE	-ALL- •		EXAM YEAR	-ALL-	Ţ	
		REG	-81-		REGULAR SUPPLE	-ALL-		
			-		NEOGENIONE I IL	O'CONTRACTOR OF THE	_111	
					Search			
Cour	se Yea	Sema Sema	Examples	Regul	ation Regular Sup	ily Moderation	Type Factor Va.	Vies
Contr. Book	St Yez	Sens 1 Sens	Examples 1	Regul	atina Regular Sup Regular	Moderation General	Type Factor V2	
JUSTINE	100105,750000000000000000000000000000000	CONTRACTOR	THE RESERVE THE PERSON NAMED IN	NO UNION LAN				124
Book	lver	18es	2021/EGIST	R20	Regular	General	5	124
Book Book	Jver I year	2Ses 2Ses	MANUAL ALGUST	R20 R20	Regalas Sagaiy	General General	5	12:es 12:es
Book Breck	lyen lyen lyen	2 Sess 2 Sess 2 Sess	MANUATURA MANUAT	R20 R20 R20	Regulas Sapply Regulas Sapply Regulas Sapply	General General	5	Vien Vien
Breck Breck Breck Breck	lyear lyear lyear lyear	1 Sea 2 Sea 2 Sea 1 Sea	NEWLY TOWNS NEWLY	RCO RCO RCA RCA	Regalas Sayah Regalas Sayah Regalas Sagah Sagah	Geseni Geseni Geseni Geseni	49	Vien Vien Vien
Breib Breib Breib Breib	lyear lyear lyear lyear lyear	1 Sens 2 Sens 2 Sens 1 Sens 2 Sens 2 Sens	MENUM MENUM TROUGH MENUM TROUGH MENUMENTAL MENUMENTAL	RIGO RIGO RIGO RIGO RIGO	Regulas Supply Regulas Supply Regulas Supply Supply Supply	General General General General	\$ \$ \$ \$	Vien Vien Vien Vien Vien
Brech Brech Brech Brech Brech	Jean Lyean Lyean Lyean Lyean Lyean Lyean	1 Sens 2 Sens 2 Sens 1 Sens 2 Sens 2 Sens 1 Sens 1 Sens	MEMERAL TOTAL ME	RID RID RID RID RID RID	Regulas Supply Regulas Supply Regulas Supply Supply Supply Supply	General General General General General General	\$ \$ \$ \$ \$ \$ \$ \$ \$ \$ \$ \$ \$ \$ \$ \$ \$ \$ \$	Vien Vien Vien Vien
Book Breib Breib Breib Breib Breib	Jean Lyean Lyean Lyean Lyean Lyean Lyean Lyean Lyean Lyean	2 Sea 2 Sea 2 Sea 1 Sea 2 Sea 1 Sea 2 Sea 2 Sea 2 Sea 2 Sea 2 Sea 2 Sea 2 Sea 2 Sea 2 Sea 3 Sea	MANUAL TOE MANUAL TOE MANUAL TOE MANUAL TOE MANUAL TOE	RIO RIO RIA RIA RIA RIA RIA RIA	Regulas Supply Regulas Supply Regulas Supply Supply Supply Supply Supply	General General General General General General General	\$ \$ \$ \$ \$ \$ \$ \$ \$ \$ \$ \$ \$ \$ \$ \$ \$ \$ \$	Then Then Then Then Then Then Then Then
Boech Brech Brech Brech Brech Brech	Juent Lyear Lyear Lyear Lyear Lyear Lyear Lyear Lyear	2 Seas 2	MANUE WANTED TO THE MANUE WAS INVESTIGATED TO THE WAS INVESTIGATED TO TH	RDB RDB RDB RDB RDB RDB RDB RDB RDB RDB	Regula Supply Regula Supply Regula Supply Supply Supply Supply Supply Supply	General General General General General General General General General	\$ \$ \$ \$ \$ \$ \$ \$ \$ \$ \$ \$ \$ \$ \$ \$ \$ \$ \$	Then Then Then Then Then



Finance:

TallyPrime	MANAGE										5 X
EDU	K: Company	Y: Osta	Z: Exchange	G.Go To		O: Import	E:Export	M:E-mail	P:Print	F1:Help	
aleway of Tally								_		X F7 Date	
SUPRENT PERIOD				LUNNENT DATE						-> Company	
1-Apr-21 to 31-Ma				Thursday, 1 Apr 2021							
WHE OF COURSE				24 FE OF LAST ENTEN							
INTRIAT				1-Apr 21							
					-	Gatewa	(ATTAIN)				
					Mana		1412)				
						MARTER					
						Alter					
						Chart of	Accounts				
						Voucher	,				
						Day Boo					
						Salking					
						menan					
						Batance	Sheet				
						Profit & G Stock Si	zmeniary				
						Ratio An	arysis Vore Reports				
						(Asplay)	NOSE MEDICA				
						Gut					
			0		AND ADDRESS OF STREET						

U <u>K</u> :Cor	npany	Y: Data	Z: Exchange		G: Go To	<u>O</u> :Import	E:Export	McE-mail	P:Pret	F1:Help
ince Sheet					JNTUA1					F7 Period
bilities				JNTUA1				000000000000000000000000000000000000000	UNTUAT	
				as at 1-Apr-21	Assets				as at 1-Apr-21	ST Company
l Account										
(Liability)					Profit & Loss Arc Opening Balance				29,000.00	
Liabilities					Current Plenod				20,000 90	
Assets				2	0.000,00				20,000 00	
										19 Valuation
										Basis of Values
										: Change View
										Exception Reports
										Save View
										New Column
										4 Alter Column
										N Auto Column
				20,	000.00 Total				20,000.00	
		Spanie Select					Re Re	rnove Line	10,000,00	- 1 - Configure



User Manual

For



DEPARTMENT OF TECHNICAL EDUCATION

AP EAPCET = 2022 ADMISSIONS

(Admissions into Engineering & Pharmacy Courses - M.P.C. Stream)



Prepared by



DOCUMENT NUMBER:

MANUAL/EAPCET-001

DATE ISSUED

22-10-2021

VERSION

1.0



Distribution List:

APOnline

Name	Role
Bala Kishore. B	Project Manager/GL

Document History:

Version	Changes Given By	Change Description	Changes Made By	Changes Date
1.0				
	¥			

Document Control Information:

Version	Change Description	Affected Section	Page
1.0			
	P.		



TABLE OF CONTENTS

1. INT	RODUCTION:	5
1.1	About APSCHE:	5
1.2	Objective:	
1.3	Scope:	5
1.4	Abbreviations:	
2. SOF	TWARE AND TECHNOLOGIES:	
3. PRO	CESS FLOW of EAPCET 2021 ADMISSION	6
4. WE	BSITE:	6
5. FOR	MS:	7
5.1	CANDIDATE REGISTRATION:	8
5.2	CERTIFICATE RE-UPLOAD:	
5.3	WEB-OPTIONS:	5
5.4	PROVISIONAL ALLOTMENT ORDER (DOWNLOAD):	0
5.5	SELF REPORTING:	0
	LIST OF TABLES	
Table 1: L	st of Abbreviations5	
Table 2: S	oftware and Technologies	
	LIST OF DIAGRAMS	
Diagram 1 Diagram 2	: Organisation Structure Error! Bookmark not defined. : Work Flow Process by RETAILER Error! Bookmark not defined.	



LIST OF FIGURES

Figure 2: Candidate Landing Website	-
Figure 2: Candidate Registration option	
Figure 3: Candidate Login	
Figure 4: Candidate Registration Form	
Figure 5: Selection of EWS option	10
Figure 6: Selection of Income option	10
Figure 7: Selection of Help Line Center	11
Figure 8: Selection for changes of Information Provided	11
Figure 9: Selection of payment option	12
Figure 10: Entering the Card Details	12
Figure 11: Success response from Payment gateway	13
Figure 12: Payment Acknowledgement	13
Figure 13: Payment Receipt	14
Figure 14: Certificate Re-upload option selection	15
Figure 15: Certificate Re-upload option	15
Figure 16: Web-options Selection	16
Figure 17: OTP Validation	16
Figure 18: Option of Collges list, in selected District University/college type	17
Figure 19: Preference No wise list of collges, shown on the right side	17
Figure 20: Saving Preferred collges and course	18
Figure 21: Showing Messgae, once options are Freezed cannot be edited	19
Figure 22: List of Opted collges	19
Figure 23: List of Opted collges for print	20



1. **INTRODUCTION**:

1.1 About APSCHE:

AP State Council of Higher Education (APSCHE) came into existence w.e.f. 20.05.1988 through Act16 of 1988 as per the recommendations of the National Education Policy 1986 to advise the Government in matters relating to Higher Education in the State and to oversee its development with perspective planning and for matters connected therewith and incidental thereto.

It is the general duty of the Council to coordinate and determine standards in institutions of Higher Education, Research, Scientific and Technical Institutions in accordance with the guidelines issued by the University Grants Commission from time to time. The Act 16 of 1988 envisages three distinct functions (a) Planning and Coordination, (b) Academic Functions and (c) Advisory Functions.

1.2 Objective:

The main objective of the Admission module is to allot the seats as per the eligibility rules.

1.3 Scope:

The scope of this document is to explain the process of Candidate registration, Fee payment and placing the weboptions and allotment of seats as per the candidate preferences.

1.4 Abbreviations:

APEAPCET	Andra Pradesh Engineering, Agriculture and Pharmacy Common Entrance Test			
APSCHE	Andhra Pradesh State Council of Higher Education			
VO	Verification Officer			
OTP	One Time Password			
PH	Physically handicapped			
NCC	National Cadet Corps			
CAP	Children of Armed forces Personnel			
EWS	Economically Weaker Section			

Table 1: List of Abbreviations



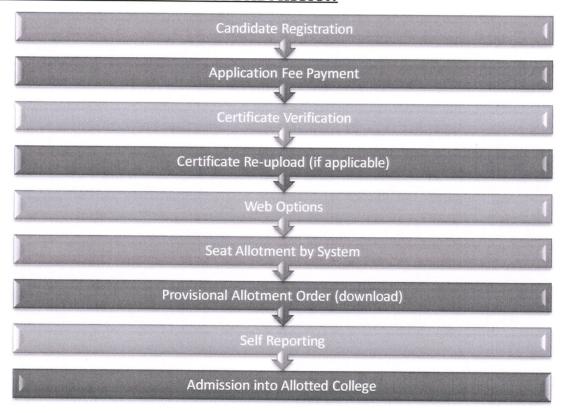
2. SOFTWARE AND TECHNOLOGIES:

Following are the software and technologies that are being used in this Admission Module

S.No	Software	Version
1	.NET	4.5
2	Database	SQL Server 2016
3	Application Server	IIS8.5

Table 2: Software and Technologies

3. PROCESS FLOW of EAPCET 2021 ADMISSION



4. WEBSITE:

Candidate has to visit the Website https://sche.ap.gov.in



Choose the Admissions option as shown below.




Figure 1: Candidate Landing Website

5. FORMS:

The Candidate has to follow below steps to complete the Web based admissions process

- ✓ Candidate Registration
- Certificate Re-Upload-After Certificate Verification
- ✓ Web options
- ✓ Provisional Allotment Order (Download)

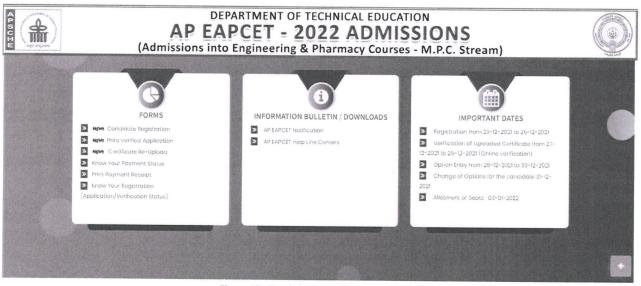


Figure 2: Candidate Registration option



5.1 CANDIDATE REGISTRATION:

✓ Home Page → Candidate Registration




Figure 3: Candidate Login

- ✓ Here the Candidate shouldprovide the 'EAPCET Hall Ticket' &'Date of Birth' &clickon'Submit'. after entering the valid hall ticket and date of birth, the candidate EAPCET Entrance data will be auto populated as show in the following screen.
- ✓ In registration form the candidate mail ID and mobile number will be shown along with other details.If required candidate can change the registred mobile number valid OTP will be sent to changed mobile number, otherwise No need to change the mobile number. The registered mobile number will be used for all future correspondence with regard to admissions.
- \checkmark All the certificates will be validated with the system and if required candidate need to enter the certificate details and need to upload the corresponding file in JPEG format only.
- ✓ All the uploaded files will be sent to Verification officer availble at Help Line Center(HLC) choosen by the candidate at the time registration.






Figure 4: Candidate Registration Form

✓ If the Open Category(OC) Candidate is having Economically Weaker Section(EWS) Certificate, then the candidate should choose the option "Economically Weaker Section" as YES and need to enter the certificate number and upload the certificate in JPEG format as shown in the following screen.

APONLINE ConfidentialPage9

4



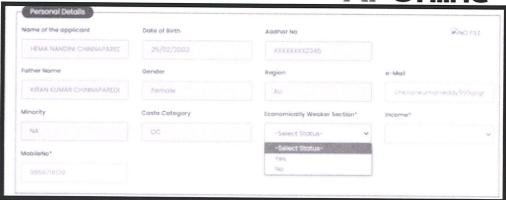


Figure 5: Selection of EWS option

✓ Selection of Income option is as shown below

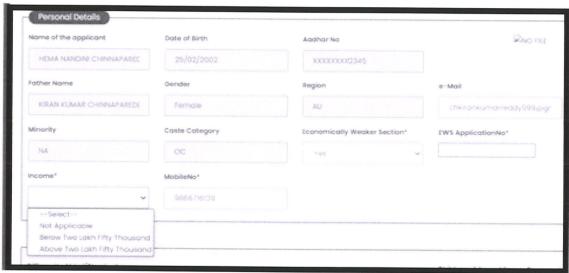


Figure 6: Selection of Income option

✓ Though the selection of nearest HelpLine Center (HLC) is mandatory, Certificate verification for the uploaded certificates will be done by concerned authorities by online. However, any candidate needs help/support can attend the selected HLC.,as shown in following screen






Figure 7: Selection of Help Line Center

- ✓ If the candidate details are found to be correct then the candidates needs to select NO option for "Do you want make any changes in the information provided" and submit his/her details and proceed for application fee payment.
- ✓ Here system will automatically show the Name,FatherName,Date of Birth,Education details as per the previous data.If the candidate has to change any thing, then he/she needs to choose the option as YES for "Do you want make any changes in the information provided" and corresponding changes can be done at next grievance form.

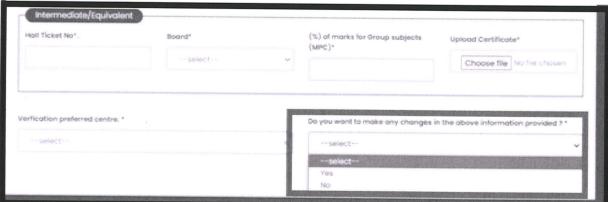


Figure 8: Selection for changes of Information Provided

✓ Candidate can choose any of the following shown payment options to pay the application fee.

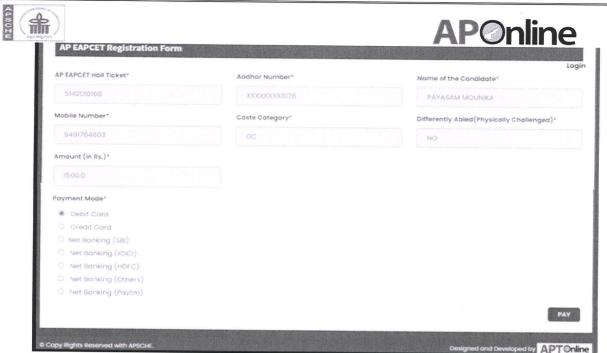


Figure 9: Selection of payment option

 \checkmark Enter the payment option details and make the payment as show in following screen

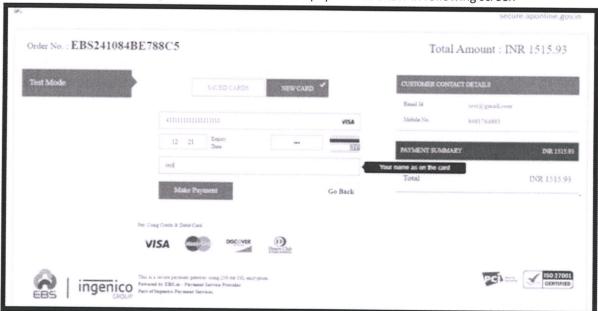


Figure 10: Entering the Card Details

✓ Candidate need to wait the payment process to complete and Don't press the BACK button of REFRESH buttons till the payment completes.




Figure 11: Success response from Payment gateway

- ✓ Here if the payment is successful then system will show the payment details page,if payment not done then system will automatically redirect the candidate to Payment page to pay the application Fee.
- ✓ After successful payment an acknowledgement will be shown with the details like,Payment reference id,Amout ,Payment date etc. as shown in following screen.

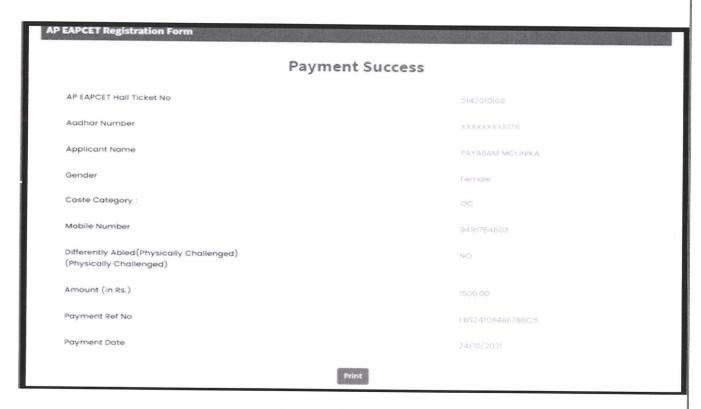


Figure 12: Payment Acknowledgement

If required candidate can take the printout of the Fee Payment Details.



AP EAPCET Hall Ticket No.

Aadhar Number

Applicant Name

Gender

Caste Category:

Mobile Number

Differently Abled(Physically Challenged)

(Physically Challenged)

Amount (in Rs.)

Payment Ref No

Payment Date

APOnline

5142010168 XXXXXXXX8176 PAYASAM MOUNIKA

Female OC

9491764803

NO

1500.00

EBS241084BE788C5

24/10/2021

Figure 13: Payment Receipt

- ✓ All the uploaded certificates along with the candidates details will be sent to the selected Help Line Center(HLC).
- ✓ All the other options like Re-upload of Certificate, Web Options will be enabled only if the candidate paid the Application fee.
- ✓ After successful completion of certificate verification only system will allow the candidate to proceed for exercising web options.
- ✓ If any certificate has to be re-uploaded then Verification officer returns the application to candidate to reupload the certificate again only for a single time.

5.2 CERTIFICATE RE-UPLOAD:

- ✓ In the Verification Officer login the Verification Officer's service will have the following major features.
 - To View the Uploaded certificate
 - To ask for the re-uploading certificate
 - o To Approve/Reject the certificate
- ✓ If re-upload or reject option is selected then Officer has to provide his/her remarks to show the same in candidate login and to allow re-upload of certificates from the candidate login only for one time.
- ✓ There is no option to the candidate to re-upload the document for the second time.
- ✓ The verification officer also does not have the provision to ask re-uploading of certificate for the secondtime.
- ✓ If the candidate fails to produce/upload the correct document, then VO will reject the certificate without asking for certificate again to upload for second time.
- ✓ If the Verification Officer asked for re-uploading the certificate then the candidate has to visit the Certificate re-upload option and uploads the certificate as show below.




Figure 14: Certificate Re-upload option selection

✓ After clicking on Candidate Re-upload option the below screen will be shown to the candidate to re-upload the required certificate




Figure 15: Certificate Re-upload option

5.3 WEB-OPTIONS:

After completion of certificate verifcatiioncandidate has to visit the Web-options selection page as show below.

APONLINE Confidential Page 15



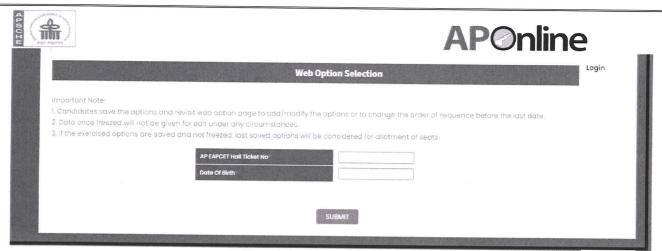


Figure 16: Web-options Selection

✓ After Submission of Hall ticket and DOB,OTP will be sent to registered mobile and same has to be entered as shown below.

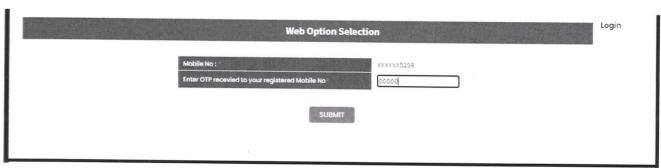


Figure 17: OTP Validation

✓ Candidate can select the desired District, College type to display the Colleges, other wise all the Colleges will be shown with the select All option. GovtColleges, Self FinancedColleges, PrivateColleges will be shown with the different colour codes as indicated in the following screen.

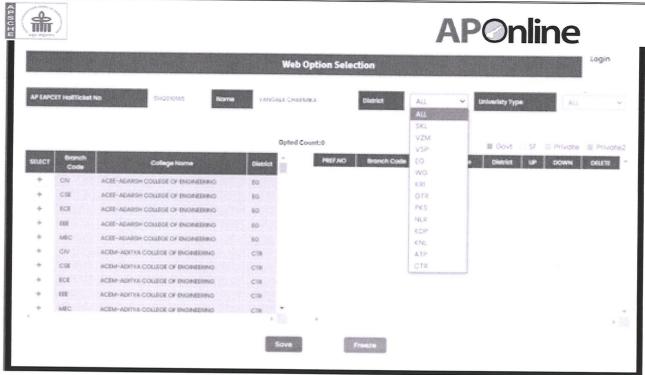


Figure 18: Option of Collges list, in selected District University/college type

✓ All the selected colleges will be added to right side of the list and total Opted count will be shown to candidates. The candidate should select more number of Colleges to get seat allotment.



Figure 19: Preference No wise list of collges, shown on the right side

- ✓ Candidate can Save the preferred colleges on the given dates and can modify any number of times till the last date of web options.
- ✓ For better assessment of preferred colleges, the candidate can take print of the Manual Option entry form and get ready with preferred list before saving into the system.

APONLINE ConfidentialPage17



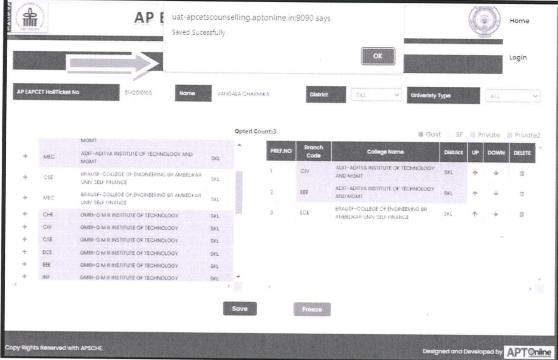


Figure 20: Saving Preferredcollges and course

IMPORTANT:

- ✓ Candidate can save the options and revisit web option page to add/modify the options or to change the order of sequence before the last date.
- ✓ Data once freezed will not be given for edit under any circumstances.
- ✓ If the exercised options are saved and not freezed, last saved options will be considered for allotment of seats.
- ✓ Once the candidate freezes the preferred Colleges then he/she cannot edit the Colleges again. Sothecanidate can save Colleges, check the opted Colleges carefully and finally freeze the Colleges.




Figure 21: Showing Messgae, once options are Freezed cannot be edited

✓ Candidate needs to Freeze the list of collges and can take the printout of opted colleges.

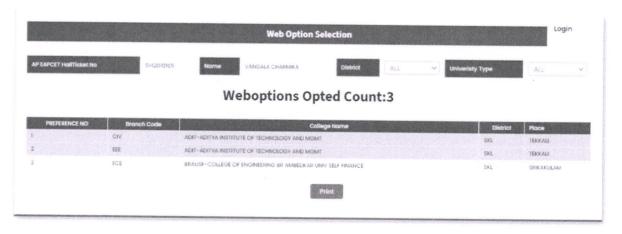


Figure 22: List of Opted collges





AP EAPCET Web Options



			11 10 10 10 10 10 10 10 10 10 10 10 10 1
AP EAPCET HallTicket No	5142010165	Name	VANGALA CHARMIKA
			THE CHART CHARTMAN

Weboptions Opted Count:3

PREFERENCE NO	Branch Code	College Name	District	Place
1	CIV	ADIT-ADITYA INSTITUTE OF TECHNOLOGY AND MGMT	SKL	TEKKALI
2	EEE	ADIT-ADITYA INSTITUTE OF TECHNOLOGY AND MGMT	SKL	TEKKALI
3	ECE	BRAUSF-COLLEGE OF ENGINEERING BR AMBEDKAR UNIV SELF FINANCE	SKL	SRIKAKULAM

Figure 23: List of Opted collges for print

✓ Once completion of weboptions by all the candidates. The system run for the best option given by the candidates and finally allot the seats as per the business logics and rules defined.

5.4 PROVISIONAL ALLOTMENT ORDER(DOWNLOAD):

✓ Once completes the entire allocation process the candidates will be allowed to download the Provisional allotment orders. The model provisional allotment order will be as shown below.

5.5 SELF REPORTING:

✓ After downloading of the provisional allotment order. The candidate will be provided a separate option
"SELF REPORTING TO THE COLLGE-ONLINE" to report to the allocated college. The self reported candidates will be shown in the collge login and can admit in the collges on the puplised dates. The option for this will be as shown below.

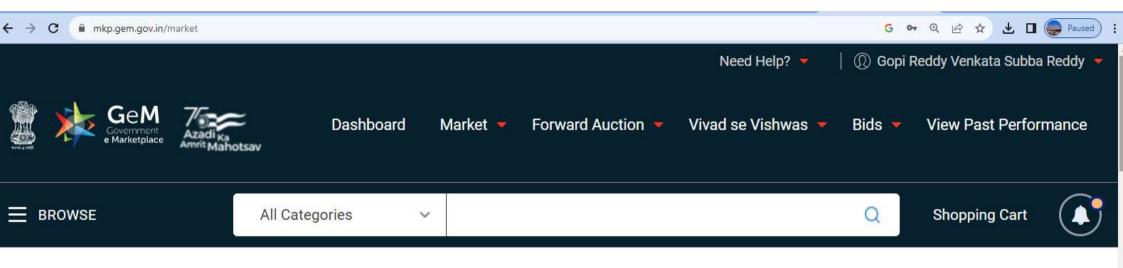


Axis My India, which is reaching out to select buyers and sellers to capture their overall feedback on GeM. We would be glad if you could spare your precious time for this activity. + Minimum Service C





4, coalfordocal



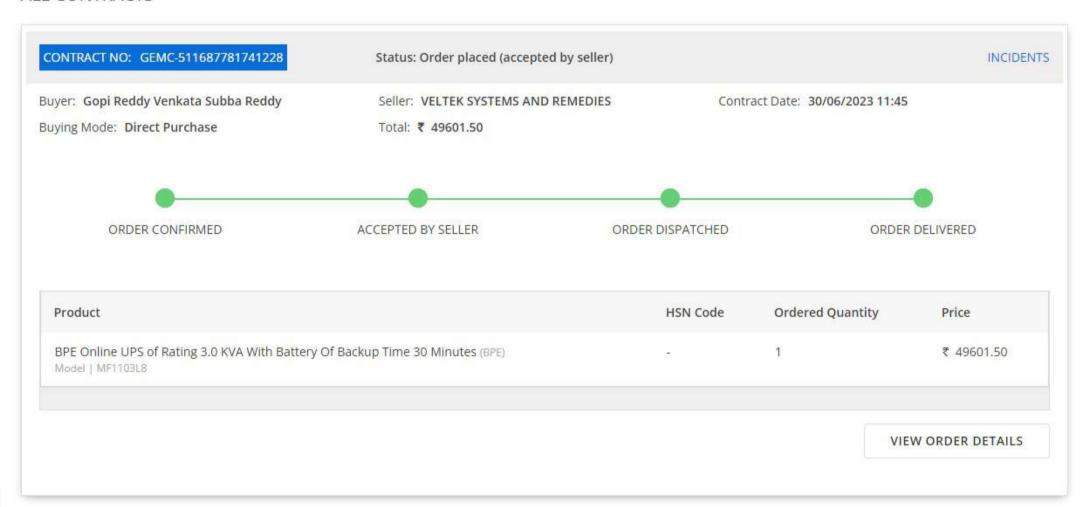
NOTIFICATIONS

Dear Sir/Ma'am,

- A technical issue reported in product bids published/drafted since 14th July 2023 9:00 a.m.. The brand name and related information was mentioned in title of
 the item for the bid created instead of category name of item. Therefore, buyers are advised to cancel such bids and publish fresh bid by 18th July 2023. These
 bids shall never be treated as PAC bid and they will be brand neutral unless otherwise created as PAC bid.
- Revised IM Policy effective from 1st July'23 Click here.



ALL CONTRACTS



Need Help? Gopi Reddy Venkata Subba Reddy



Dashboard Market Forward Auction Vivad se Vishwas Bids View Past Performance

All Categories

Shopping Cart

NOTIFICATIONS

Compare Products

Products costing more than ₹ 25,000.00 must be compared. Please Compare Product before adding to cart

If there are multiple products with same price as L-1 price, buyer can cart and buy any one of these under L-1 Purchase.

Comparison sheet as on: 30.06.2023 10:05

Buyer Selected Golden Filter(s)

Inbuilt isolation transformer: Without

Rating in KVA:

3.0 KVA

Backup time (Minutes) (hint: 30 Minutes

NA in case battery not

provided):

Warranty for UPS (Years):



Consignee Filters Applied

Delivery State: ANDHRA PRADESH

Quantity Required: 1

	Category Current L1 (i)	Product Added By You	Category Current L1 (i)	Product Added By You	
Price	₹ 49,601.50	₹ 49,830.00	₹ 49,601.50	₹ 59,600.00	
	BPE Online UPS of Rating 3.0 KVA With	Uniline Online UPS of Rating 3.0 KVA With	BPE Online UPS of Rating 3.0 KVA With	Iontech Power Online UPS of Rating 3.0 KVA	

Key Specifications

Reports And Certification

Agree to provide all relevant documents Test Reports/supporting document /reports etc to the buyer at the time of bidding or on demand

Yes

Yes

Yes

Yes



As per Meity (Government of India) guidelines UPS shall have valid BIS CRS certifications as applicable	Yes (For UPS rating upto 10KVA)	Yes (For UPS rating upto 10KVA)	Yes (For UPS rating upto 10KVA)	Not applicable (For UPS rating higher than 10KVA)
Type of lab which carried out Test of Complete Product to prove the conformity of product as per specification	OEM	OEM	OEM	OEM
Generic				
Warranty for UPS (Years)	1	1	1	1
Input Voltage	AC Single phase 160V - 260V 50Hz			
Switching Technology	IGBT-PWM	IGBT-PWM	IGBT-PWM	IGBT-PWM
Output Voltage	AC Single phase 230V +/-1% 50 Hz			
Rating in KVA	3.0 KVA	3.0 KVA	3.0 KVA	3.0 KVA



Minimum Operating Temperature	0 degree Celsius	0 degree Celsius	0 degree Celsius	0 degree Celsius	
Relative Humidity Non Condensing at 40 deg C	90 percent	90 percent	90 percent	90 percent	
Maximum Operating Temperature	45 degree Celsius	45 degree Celsius	45 degree Celsius	45 degree Celsius	
Salient Features					
Protection	Protection for under voltage at battery terminal,Over temperature protection	Protection for under voltage at battery terminal,Over temperature protection	Protection for under voltage at battery terminal,Over temperature protection	Protection for under voltage at battery terminal, Protection of Over voltage, Short Circuit & over load at UPS output terminal, Over temperature protection	
Metering	Input Voltage,Output Voltage,Input Frequency,Output Frequency	Input Voltage,Output Voltage,Input Frequency,Output Frequency	Input Voltage,Output Voltage,Input Frequency,Output Frequency	Input Voltage,Output Voltage,Input Current,Output Current,Input Frequency,Output Frequency,Input Power,Output Power,Input Power Factor,Output Power Factor,Battery Voltage and Current	
Additional Features	Pure Sinewave AC Output	re Sinewave AC Output Pure Sinewave AC Output Pure Sinewave AC Output		Pure Sinewave AC Output,NA	
Ask GeMmy www.bpee.com		www.unilineindia.com	www.bpee.com		

Alarms and Indications

Indicator for Mains presence, Alarm for Low Battery

Indicator for Mains presence, Alarm for Low Battery

Indicator for Mains presence, Alarm for Low Battery

Indicator for Mains
presence,Indicator for Battery
charging and
discharging,Indicator for Output
Over Load with Audible
Alarm,Indicator for Low Battery
Voltage with Audible
Alarm,Alarm for Over
temperature,Alarm for Low
Battery

Accessories

Accessories

The UPS shall be complete with Trolley for battery bank,battery, Cables and connectors etc

The UPS shall be complete with Trolley for battery bank,battery, Cables and connectors etc The UPS shall be complete with Trolley for battery bank,battery, Cables and connectors etc Rack for Batteries, Cabling 6
meters (input upto 3m and
output upto 3m), Paralleling kit
(Hot Standby
Configuration), Paralleling kit for
synchronizing (Parallel
Redundant Load Sharing
Configuration), SNMP Card (with
Suitable Software) for
communication, The UPS shall be
complete with Trolley for battery
bank, battery, Cables and
connectors etc, NA

Buyer Specific Requirement

Battery Test Report

NA

NA

NA

Type Test Report as per relevant governing specifications from Govt Lab/NABL accredited lab

Ask GeMmy

Environmental Test Report Requirements	NA	NA	NA	Damp Heat Test: in accordance with IS:9000(part 5/sec.2)1981 at Temperature of 40 degree C,two cycles of (12+12) hours each 2007),Dry Heat Test: in accordance with IS:9000 (part 3/sec.5)1977 (reaffirmed 2007) at 55 degree C for 16 hrs,Cold Test: in accordance with IS:9000 (Part 2/Sec.4)1977 (Reaffirmed 2007) at -10 degree C for 4 hrs,NA
Other Requirements	KW rating shall be 0.8 time of KVA rating	KW rating shall be 0.8 time of KVA rating	KW rating shall be 0.8 time of KVA rating	ROHS compliance,KW rating shall be 0.8 time of KVA rating,NA
Intended Applications Ack CoMmy	Critical Infrastructure,Network IT Equipment	Critical Infrastructure,Network IT Equipment	Critical Infrastructure,Network IT Equipment	Critical Infrastructure, Network IT Equipment, Medical Equipment, Support for Data Centers, Network operating centers, Security operation centers, State and District centers, Command and Control center etc., across the Country to provide impetus to the e- Governance services e.g. Public food distribution, e Way bill, Counseling, e-Office, IVFRT etc., services under Digital India Programme, NA
Ask GeMmy				

Dallery/Dackup Dank

Battery/Backup Bank Provided with Online UPS (Hint: In case the UPS is supplied with battery, seller shall ensure compliance to the GST Rates as per recommendations made in the 45th Meeting of GST council dated 17th Sep 2021)	With Battery	With Battery	With Battery	With Battery
Number of Batteries	8	8	8	8
Type of Battery (hint: NA in case Battery not provided)	SMF-VRLA conforming to JISC:8702(Pt.I,II&III), Stationary Lead Acid Batteries (with tubular positive plates) in monobloc container conforming to IS:13369:1992 latest	SMF-VRLA conforming to JISC:8702(Pt.I,II&III), Stationary Lead Acid Batteries (with tubular positive plates) in monobloc container conforming to IS:13369:1992 latest	SMF-VRLA conforming to JISC:8702(Pt.I,II&III), Stationary Lead Acid Batteries (with tubular positive plates) in monobloc container conforming to IS:13369:1992 latest	SMF-VRLA conforming to JISC:8702(Pt.I,II&III), Stationary Lead Acid Batteries (with tubular positive plates) in monobloc container conforming to IS:13369:1992 latest
Warranty for battery (Years) by Battery Manufucaturer/Bran d hint: NA in case battery not provided	1	1	1	1
Weight of the Ask GeMmy	8	8	8	9

Accessories with Battery	NA	NA	NA	NA
Minimum Guaranteed VAH	1600 X Per KVA X Per hour of backup time	1600 X Per KVA X Per hour of backup time 1600 X Per KVA X Per hour of backup time		1600 X Per KVA X Per hour of backup time
Battery Model Number	N/A	EXIDE/QUANTA/OEM N/A		AS PER BRAND
Backup time (Minutes) (hint: NA in case battery not provided)	30 Minutes	30 Minutes	30 Minutes	30 Minutes
Battery Make	Exide/Quanta	EXIDE/QUANTA/OEM	Exide/Quanta	ANY BRAND
Battery capacity (Ah)	26	26	26	26
Design / Construction				
DC Bus Voltage (In Volts)	96	96		96
Form factor of UPS	NA (for Floor Standing)	NA (for Floor Standing)	NA (for Floor Standing)	NA (for Floor Standing)
Type of Design / Construction	Floor Standing	Floor Standing	Floor Standing	Floor Standing
Enclosure (mm) Ask GeMmy	1.0 mm Minimum Thickness of M.S. Sheet duly powder coated	1.0 mm Minimum Thickness of M.S. Sheet duly powder coated	1.0 mm Minimum Thickness of M.S. Sheet duly powder coated	1.0 mm Minimum Thickness of M.S. Sheet duly powder coated

Other Constructional Features

Mains ON/OFF MCB

Mains ON/OFF MCB

Mains ON/OFF MCB

Mains ON/OFF MCB, Battery ON/OFF MCB,Battery Fuse,Inverter reset push button, Static by pass facility, Manual by pass facility,Expandable rack facility, Shall be complete with rack rail kit for mounting of UPS in the rack and shall be housed in rugged enclosure made of steel sheet having 1.2 mm (minimum) thickness, aesthetically finished, duly pretreated and powder coated, UPS shall be free from workmanship defects, sharp edges, nicks, scratches, burst, etc. All fasteners shall be fixed properly. The equipment shall be complete with all parts and all parts shall be functional,1 + 1 parallel redundant configuration facility on Rack mountable UPS UPS shall supply output power and charging current at the same time,NA

Degree of Protection

IP20

IP20

IP20

IP21

Installation and Commissioning or Service



Preventive Maintenance (Hint: Mention Timeline if provided, NA if not provided)	NA	NA	NA	Yearly
Installation and Commissioning (Covered in the Scope of Supply)	Provided	Provided	Provided	Provided
Other Services provided	PAN India service support on 24 x 7 basis	PAN India service support on 24 x 7 basis	PAN India service support on 24 x 7 basis	PAN India service support on 24 x 7 basis,AMC support available warranty,Availability of spares in close proximity (Spares should be easily available close to the site),NA
After sales service (Turn Around Time)	Within 48 hours	Within 48 hours	Within 48 hours	Within 24 hours,Within 48 hours,Within 7 days,NA
Performance / Function	al			
Inbuilt isolation transformer	Without	Without	Without	Without
Overload limit	20% Overload for minimum 5	20% Overload for minimum 5	20% Overload for minimum 5	20% Overload for minimum 10

minute

minute

minute,20% Overload for

minimum 5 minute,50% Overload for minimum 1 minute,50% Overload for

minimum 3 seconds



minute

Power Factor Load Supported	0.8 or better	0.8 or better	0.8 or better	0.8 or better
Overall Efficiency (%)	>/=80% & <90% with Inbuilt isolation transformer	>/=80% & <90% with Inbuilt isolation transformer	>/=80% & <90% with Inbuilt isolation transformer	>/=90% & <94% without Inbuilt isolation transformer
Other Functional Features	Crest factor on full non-linear load is not less than 3:1	Crest factor on full non-linear load is not less than 3:1	Crest factor on full non-linear load is not less than 3:1	Crest factor on full non-linear load is not less than 3:1,Noise level (1 meter distance from UPS) should be less than 70dB,Input power factor at full output load leading to unity with active power factor correction (APFC) >/=0.92,Transient response time (for 100% load change,output must remain within +/-1% and recovery) as <20 milliseconds,Battery recharge time (after complete discharge to 90% charge) and charge rating: Battery recharge time to 90% charge after 100% DoD: 8 to 10 Hours,Maximum overshoot and Under shoot of output rated voltage (in percentage) (4%),Voltage Regulation from no load to full load (%) (< / = 2%),UPS input power factor better than 0.95 (at rated voltage)
Ask GeMmy (און עם דו גווטו נוטון (און ע	3% Maximum @ 100% Linear Load			

WEB INFO

Terms of Use

Website Policies

Document Help

Sitemap

Web Information Manager

NEWS & EVENTS

Newsroom

Gallery

Notifications

CCM Schedule

Forums

TESTIMONIALS

TRAINING

LMS

Training Calendar



ABOUT GeM

Introduction to GeM

Statistics

Right to Information

Analytics

New on GeM

BRAND GeM

RESOURCES

GeM Handbook

OM's/Circulars

Terms and Conditions

Policies/Manuals

Miscellaneous

MOU'S

NEED HELP?

FAQs

Feedback

Raise a Ticket

Contact Us

Download GeM Logo Careers









© 2021 GeM All rights reserved

Site operated and maintained by Managed Service Provider















Consignee Receipt & Acceptance Certificate

Gopi Reddy Venkata Subba Reddy Administrative Block, Engineering College Road, Anantapur, ANANTHAPUR, ANDHRA PRADESH-515002 **CRAC No:** GEMCRAC-1-511687781741228-1

CRAC Date: 10-Jul-2023

 Contract No: GEMC-511687781741228
 GeM Invoice No: GEM-32030251

 Contract Date: 30-Jun-2023
 GeM Invoice Date: 30-Jun-2023

PRC Date: 07-Jul-2023

Bill To	Shipped By
Administrative Block, Engineering College Road, Anantapur, ANANTHAPUR, ANDHRA PRADESH-515002	
Type: State Government	VELTEK SYSTEMS AND REMEDIES
Ministry: Department: Higher Education Department Andhra Pradesh Organisation Name: Jawaharlal Nehru Technological University Anantapur Office Name: JNTUniversity Anantapur	VELTEK SYSTEMS AND REMEDIES, Hyderabad, TELANGANA - 500018

Contract Item Details

#	Item Description	Model	Ordered Quantity	Unit	Price per Unit inclusive of all Duties and Taxes (in INR)
1	BPE Online UPS of Rating 3.0 KVA With Battery Of Backup Time 30 Minutes	MF1103L8	1	pieces	49601.5
Tot	al Order Value (in INR)	49601.5			

CONSIGNMENT DETAILS

S.No	Supplied Qty(Nos.)	Item Description	Received Qty	Accepted Qty	Rejected Qty	Reason for rejected items	Price per Unit inclusive of all Duties and Taxes (in INR)
1	1	BPE Online UPS of Rating 3.0 KVA With Battery Of Backup Time 30 Minutes	1	1	0		49601.5
Total R	Total Received Order Value (in INR)						49601.5

Note: This is a computer generated statement to generate e-bill by the buyer for making payment.

Ink Signed Signatures are not required in System Generated Documents.